

The Availity Claim Status Tool is the recommended electronic method for providers to acquire detailed claim status for claims processed by Blue Cross and Blue Shield of Montana (BCBSMT) for the following members:

- BCBSMT Commercial including Federal Employee Programs® (FEP®) and On and Off Exchange
- Government Programs including Blue Cross Medicare Advantage

Providers can improve their accounts receivable and increase administrative efficiencies by utilizing the Claim Status tool to check status online for all your BCBSMT patients. Results are available in real-time and provide more detailed information than the HIPAA-standard claim status (276/277 transaction).

### Quick Reference:

- → Refer to page 4, 5, and 6 to view claim status results for commercial claims
- → Refer to page 7 to view claim status results for **government programs claims**
- → Refer to page 8 and 9 to view basic HIPAA-standard claim status results (276/277 transaction)

Note: If you do not have Availity access, you may obtain basic claim status online by completing a 276/277 transaction through your preferred web vendor.

### Getting Started

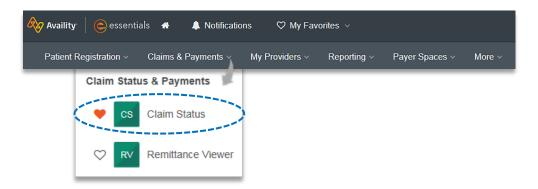
- Go to Availity
- Select Availity Essentials Login
- Enter User ID and Password
- Select Log in

**Note:** Only registered Availity users can access the Claim Status Tool. If you are not a registered Availity user, you may complete the guided online registration process at <u>Availity</u>, at no cost.

# Please enter your credentials User ID: User ID Password: Show password Forgot your password? Forgot your user ID?

### 2) Accessing Claim Status

- Select Claims & Payments from the navigation menu
- Select Claim Status

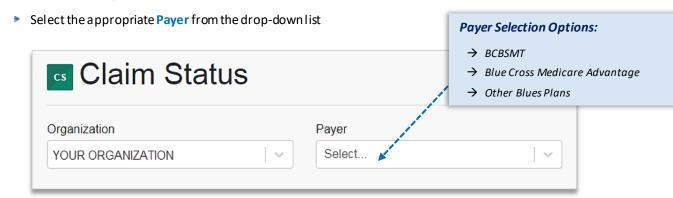


Note: Contact your Availity administrators if the Claim Status tool is not listed in the Claims & Payments menu.

### 3) Submitting Transactions

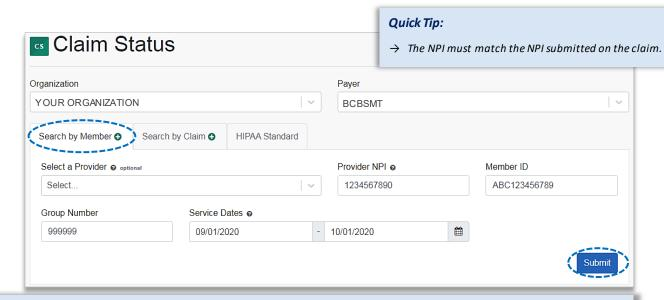
Claim status may be obtained using a Member ID or Claim Number. Both options are illustrated in this step.

Choose the Organization



### Search by Member:

- Select the Search by Member tab
- Choose the Billing Provider from the Select a Provider drop-down list or enter the Provider NPI (Type 2)
- Enter the Member ID including the preceding three-character prefix for commercial patients
- Enter Service Dates in MM/DD/YYYY format
- Select Submit



### **Quick Tips:**

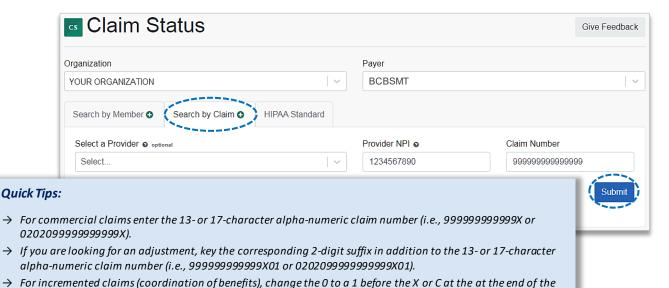
- → Federal plans do not have a three-character prefix. The letter "R" should be typed as part of the Patient ID (i.e., R87654321). Enter the Group Number as OFEPMT.
- → Out-of-state plans may contain more than three-characters (e.g., WMWAN1234567). Enter the Group Number as 123456.
- → Claim status for Medicare Advantage members is available for Service Dates from 1/1/2016 to current.

### 3) Submitting Transactions (continued)

### Search by Claim:

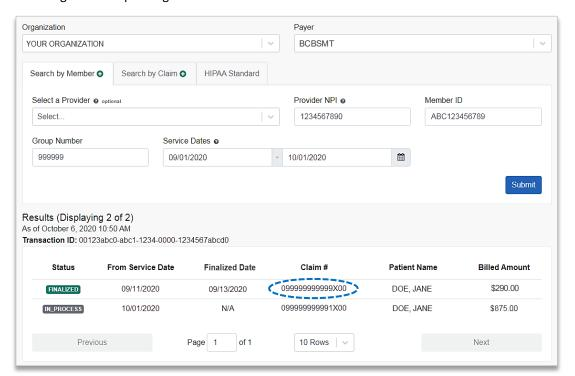
- Select the Search By Claim tab
- Choose the Billing Provider from the Select a Provider drop-down list or enter the Provider NPI (Type 2)
- ▶ Enter the Claim Number and select Submit

claim number to locate the secondary claim (i.e., 99999999991X).



## 4) Search Results

 After completing the Member ID search, users can view detailed claim status for a specific date of service by selecting the corresponding claim



### via Availity Essentials

### 5) Detailed Search Results Commercial Claims

The following information is returned for BCBSMT commercial claims after the corresponding claim number is selected and/or the Claim Number search is completed:

- Claim Number
- Received Date
- · Finalized Date
- Service Dates
- · Approved Length of Stay
- Claim Status
- Custom Status Description
- Status Details
- Billed Amount
- Paid Amount
- · Coinsurance Amount
- · Copay / Deductible Amounts

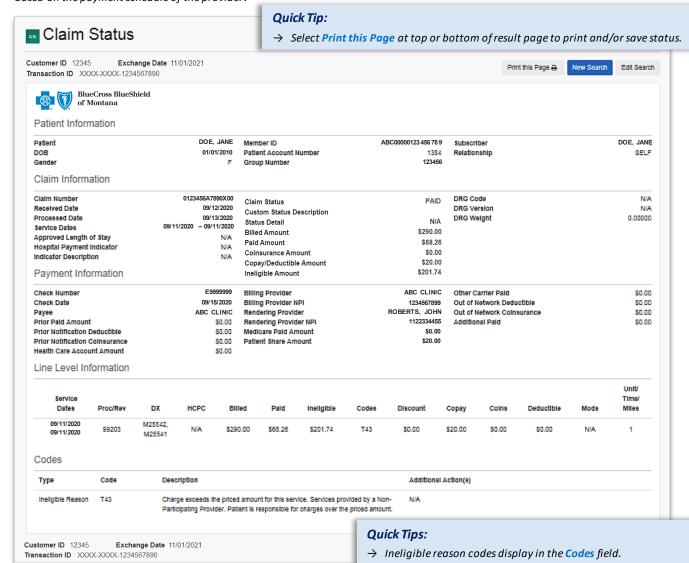
- · Ineligible Amount
- · Check Number & Date
- Payee Information
- · Prior Paid Amount
- Prior Notification Deductible & Coinsurance
- · Health Care Account Amount
- Billing / Rendering Provider Information
- Other Carrier Paid / Medicare Paid Amount
- · Patient Share Amount
- Out of Network Deductible / Coinsurance
- Additional Paid

- · Line-Item Breakdown:
  - Service Dates
  - o Procedure / Revenue Code
  - o Diagnosis
  - HCPCS Code
  - o Billed Amount
  - o Paid Amount
  - o Ineligible Amount & Code
  - Discount
  - o Copay / Coinsurance / Deductible
  - o Modifiers

→ View ineligible reason code descriptions in the Codes section.

Unit / Time / Miles

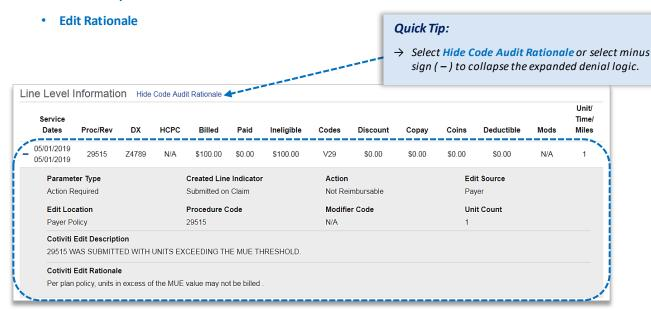
**Note:** If the check number is not present on a finalized claim, please allow additional time. The system reflects check information based on the payment schedule of the provider.



### 5) Detailed Search Results Commercial Claims (continued)

### Cotiviti, Inc. Code Audit Rationale is available for finalized claims processed on or after Aug. 26, 2019:

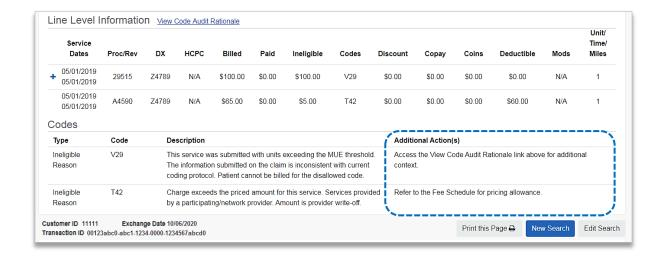
- Select View Code Audit Rationale above the service line section or click on the + beside the applicable line(s)
- Once selected, service line(s) denied for Cotiviti logic will expand and display the following:
  - Edit Description



### Additional Action(s) for Applicable Ineligible Reason Codes:

▶ View Additional Action(s) to understand what further step(s) may be taken for certain claim denial scenarios

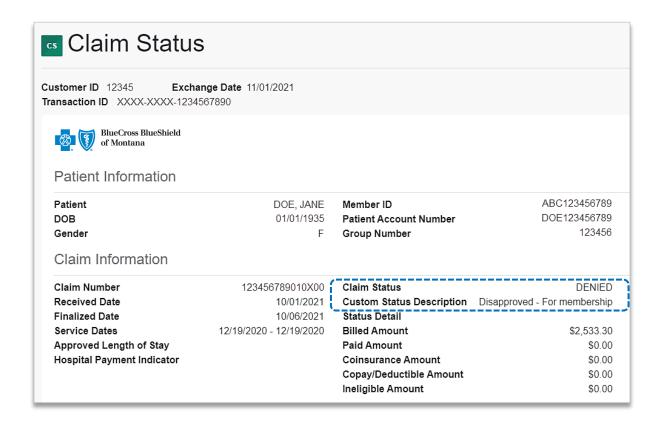
**Note:** Additional Action(s) only display for certain ineligible reason codes.



### Detailed Search Results Commercial Claims (continued)

There may be instances when providers receive a claim withdrawn notification after submission to BCBSMT. Providers can also determine why a claim was withdrawn via the Availity Claim Status tool response.

- Refer to the Custom Status Description field to view the reason why the claim was withdrawn
- After addressing the reason, resubmit the claim electronically to the local BCBSMT plan for processing



### 6) Detailed Search Results Government Program Claims

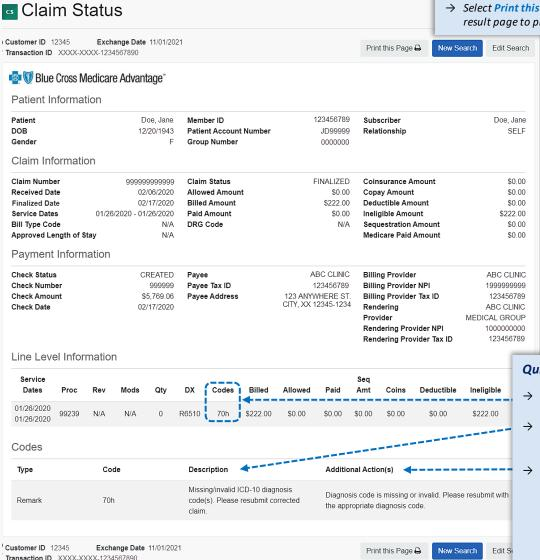
The following information is returned for government programs claims after the corresponding claim is selected and/or the **Claim Number** search is completed:

- Claim Number
- Received Date
- Finalized Date
- Service Dates
- Claim Status
- Allowed Amount
- Billed Amount
- Paid Amount
- · Coinsurance Amount

- Copay & Deductible Amounts
- Ineligible Amount
- Seguestration Amount
- · Medicare Paid Amount
- · Check Status & Check Number
- Check Amount & Check Date
- Pavee Information
- Billing Provider Information
- Rendering Provider Information

- · Line-Item Breakdown:
  - Service Dates
  - Revenue / Procedure Code
  - Modifier
  - Quantity
  - Diagnosis
  - o Ineligible Code & Amount
  - Allowed Amount
  - o Paid Amount
  - Seguestration Amount
  - Copay / Coinsurance / Deductible

**Note:** If the check number is not present on a finalized claim, please allow additional time. The system reflects check information based on the payment schedule of the provider.



# Quick Tip:

→ Select Print this Page at top or bottom of result page to print and/or save status.

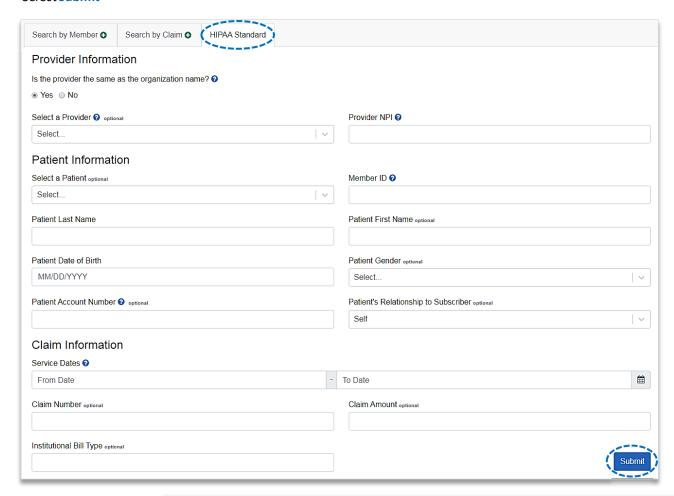
### Quick Tips:

- → Ineligible reason codes display in the Codes field.
- → View ineligible reason code descriptions in the Codes section.
- → View Additional Action(s) to understand what further step(s) may be taken for certain claim denial scenarios. Additional Action(s) only displays for certain ineligible reason codes.

### 7) HIPAA Standard Claim Status 276 request

Use the HIPAA Standard tab to acquire basic claim status (276/277 transaction).

- Enter the Provider and Patient Information in the 276 request
- Select Submit



### **Quick Tips:**

- → Fields labeled as **optional** may be completed but are not required to receive a 277 response.
- → If you do not know the patient account number, you may enter "unknown" in the optional Patient Account Number field, and the account number will be returned in the 277 response.

via Availity Essentials

### 7) HIPAA Standard Claim Status 277 response (continued)

The following information is returned in the HIPAA Standard 277 response, if a pplicable:

- · Claim Number
- Billed Amount
- Service Dates
- Paid Amount
- Processed Date
- Check Number

**Denial Reason** 

- Claim Status
- Claim Status Give Feedback New Search Edit Search Transaction ID:11111111111 As of October 7, 2020 1:18 PM DOE, JANE Patient BlueCross BlueShield of Montana Patient ID Subscriber Provider ABC123456789 ABC CLINIC DOE, JANE DOB Provider ID 01/01/2010 1234567890 00000000000X 00 Verify Eligibility ☑ Remittance Viewer ☑ Print this Page 🖨 FINALIZED 09/01/2020 -Claim 000000000000X00 Billed Paid 09/01/2020 \$290.00 Dates of Service Processed Date Status Billed 09/01/2020 - 09/01/2020 N/A FINALIZED \$290.00 00000000011X 00 Status as of 09/05/2020 Finalized/Adjudication Complete No payment forthcoming. The DENIED 09/10/2020 Claim/Encounter has been adjudicated and no further payment is 09/10/2020 forthcoming · Balance due from the subscriber Processed 09/13/2020 Paid Check Number \$0.00 N/A Dates of Service Procedure Code Status 09/01/2020 - 09/01/2020 99203 FINALIZED Billed Paid \$290.00 \$0.00 Status as of 09/05/2020 · Finalized/Adjudication Complete No payment forthcoming. The Claim/Encounter has been adjudicated and no further payment is forthcoming

### **Quick Tip:**

→ If the information returned does not provide enough detail, complete the transaction using either the Search by Member or Search by Claim tab with the PLUS ( ) sign.

Have questions or need additional education? Email the Provider Education Consultants.

Be sure to include your name, direct contact information & Tax ID or billing NPI.

Cotiviti, Inc. is an independent company that provides medical claims administration for BCBSMT. Cotiviti is solely responsible for the products and services that it provides. Availity is a trademark of Availity, LLC, a separate company that operates a health information network to provide electronic information exchange services to medical professionals. Availity provides administrative services to BCBSMT BCBSMT makes no endorsement, representations or warranties regarding any products or services provided by third party vendors such as Cotiviti and Availity. If you have any questions about the products or services provided by such vendors, you should contact the vendor(s) directly.